

# 2018 Resident Survey



Prepared by:



## Survey background & methods

- 14<sup>th</sup> administration
- Mailed to 3,000 households
- Offered online and in Spanish
- 616 completed (21%)
- ±4% margin of error
- Weighted to reflect community
- Results compared by demographics and school district
- Benchmarks

	WESTMINSTER											
Herb Atchison Mayor		Dear Westminster	r Resid	de Westminster:								
Maria Maria	Here's a second chance if you haven't already responded to the 2018 Westminster Resident Survey! (If you completed it and sent it back, we thank you for your time and ask you to recycle this survey. Please do not respond					¡Aquí tiene una segunda oportunidad si usted aún no ha respondido a la Encuesta de Residentes de Westminster del 2018] (Si usted la completó y la devolvió, le damos las gracias por su tiempo y le pedimos que recicle esta encuesta. Por favor						
Shan Court	non Bird allor	twice.) no responda dos veces.) Piease help us shape the future of Westminsterl You have been selected at random to participate You have been selected at random to participate Westminsterl Usted ha sido seleccionado al azar										
David	David DeMott in the 2018 Westmins								Encuesta de Residentes de			
WESTMINSTER 2018 RESIDENT SURVEY Please have the adult household member (18 years or older) who most recently had a birthday complete this survey. Year of birth of the adult does not matter. Thank you. 1. Please rate each of the following aspects of Westminster] mutual does not matter and the adult does not matter. Thank you. 1. Please rate each of the following aspects of Westminster]												
······································			Very good	Good	Neither good nor bad	Bad	Very bad	Don't know	ndo. Sus observaciones le er tomar decisiones que			
Westminster as a place to live				2	3	4	5	6	idad.			
The overall quality of your neighborhood			2	3	4	5	6	ecordar:				
Westminster as a place to raise children				2	3	4	5	6				
Quality of local public schools in Westminster				2	3	4	5	6				
Westminster as a place to retire				2	3	4	5 5	6				
Westminster as a place to work				2	3	4	5	6				
Job opportunities in Westminster Openness and acceptance of the community toward people of diverse backgrounds.				2	3	4	5	6				
Openness and acceptance of City programs and services				-	-		-	-				
toward people of diverse backgrounds				2	3	4	5	6				
Overall image or reputation of Westminster 1				2	3	4	5	6				
The overall quality of life in Westminster 1			1	2	3	4	5	6				
To what extent do you agree or disagree that each of the following statements describes your image of the City of Westminster? Strongly Somewhat Somewhat Strongly agree agree disagree disagree												

	Strongly agree	Somewhat agree	Somewhat disagree	Strongly disagree
Financially sustainable	1	2	3	4
Vibrant, inclusive and engaged community	1	2	3	4
Beautiful parks/open spaces	1	2	3	4
Visionary and progressive	1	2	3	4

# 2017 Strategic Plan Goals

- Visionary Leadership, Effective Governance, and Proactive Regional Collaboration
- Vibrant, Inclusive, and Engaged Community
- Beautiful, Desirable, Safe, and Environmentally Responsible City
- Dynamic, Diverse Economy
- Ease of Mobility
- Financially Sustainable Government Providing Excellence in City Services

#### **KEY FINDING:**

# Most aspects of quality of life were stable and neighborhood quality improved

# Quality of life and neighborhood



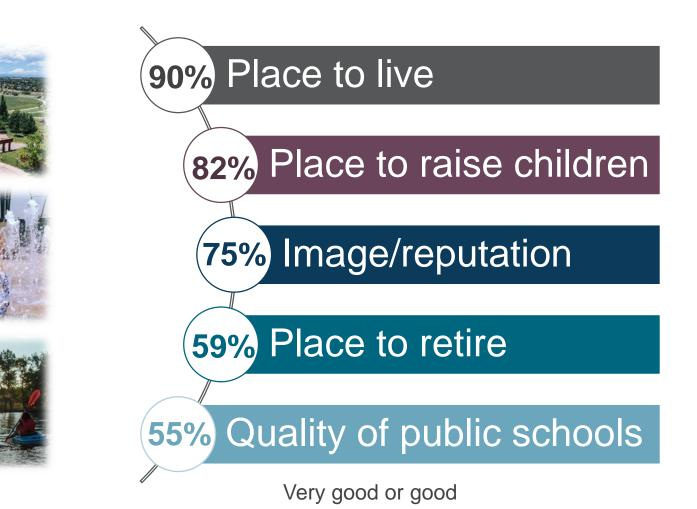
#### -Overall quality of life in Westminster

—Overall quality of neighborhood +

1992 1996 1998 2000 2002 2004 2006 2008 2010 2012 2014 2016 2018 Very good or good



## Aspects of community



# Community diversity and inclusion

#### **Openness and acceptance of...**



Very good or good

#### **KEY FINDING:**

# Growth-related challenges were among top concerns

### Growth-related problems increased





Major or moderate problem

## Mobility-related services declined

#### **Snow removal**



Prepared by National Research Center, Inc.

Very good or good

Essential or very important

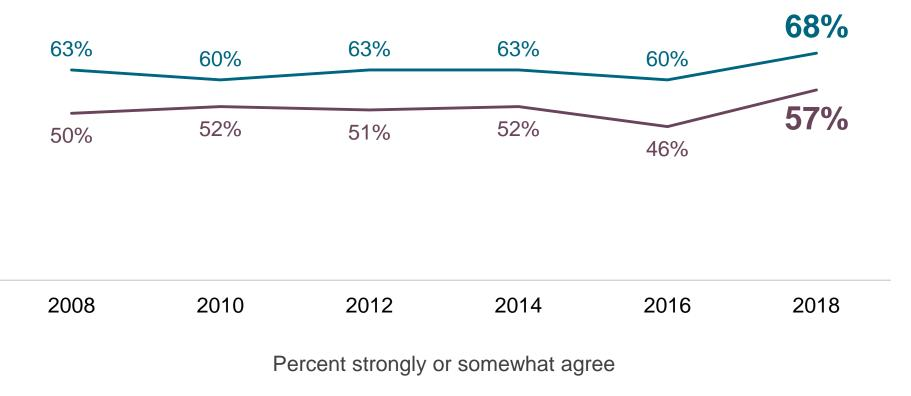
**Street repair** 

#### **KEY FINDING:**

# Government performance improved and City is headed in the right direction

# Government is welcoming and cares

- -The Westminster government welcomes citizen involvement
- -City Council cares what people like me think



## Good value for taxes paid



88% agree "Financially sustainable" fits their image of the City

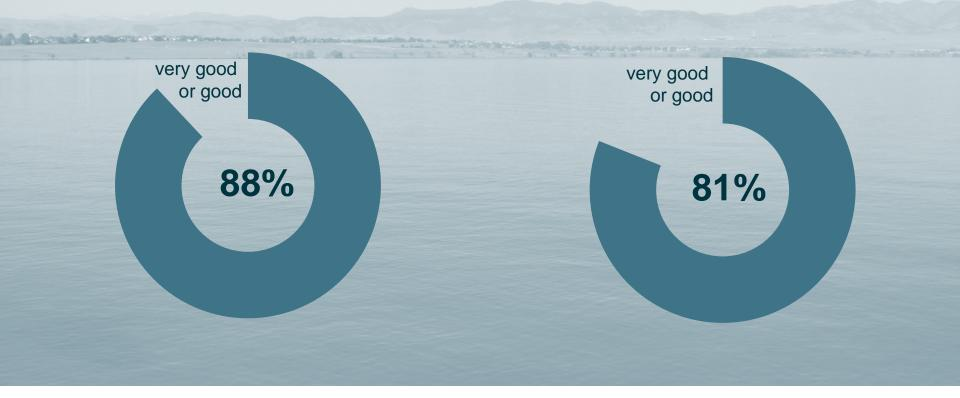




# Right direction and high quality of services overall

#### Headed in right direction

#### Overall quality of services



#### **KEY FINDING:**

# Life and safety services were of high quality and priorities for residents

# Safety is top community priority

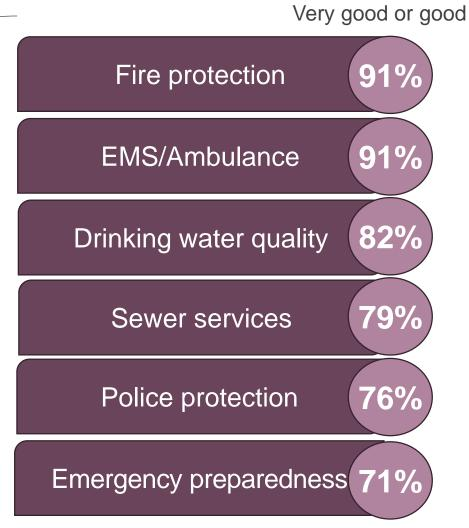


Essential or very important


# Life and safety services viewed as most important



#### Essential or very important



## Feelings of safety were stable



Very or somewhat safe

#### **KEY FINDING:**

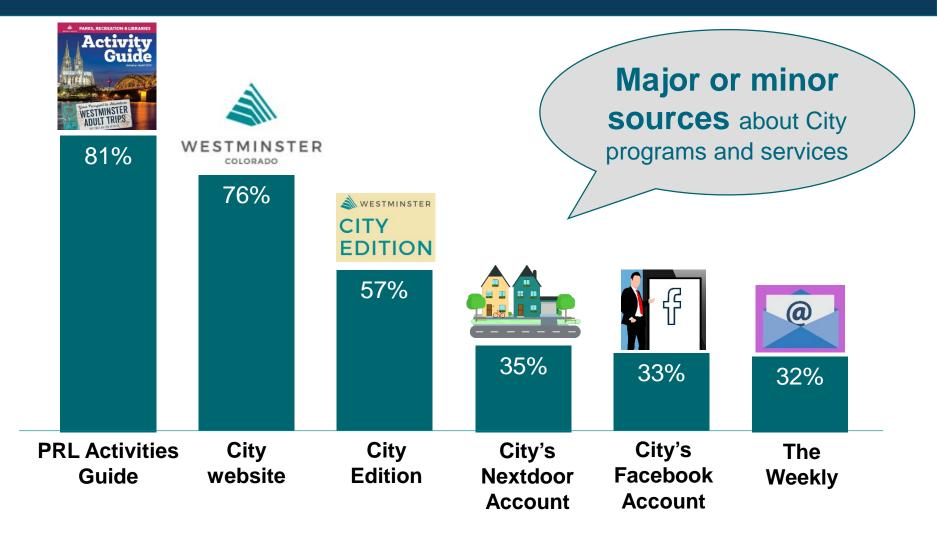
# Continue to leverage the City's online presence to engage the community

# Most relied on sources for City news

#### #1 or #2 most relied on sources

✓ Social media
✓ PR&L Activity Guide
✓ City's website
✓ City Edition
✓ Television news

# City-provided sources of information



# Now what?

## How are survey results used?

#### Monitor trends in resident opinion

Measure government performance

Inform budget, land use, strategic planning decisions

**Benchmark service ratings** 

Prepared by National Research Center, Inc.

## How can the City take action?

- Share results with residents, partners and employees
- Develop performance metrics
- Incorporate survey data into strategic plan and budget
- Follow-on focus groups
- Online panel for shorter web-based surveys
- Next Steps Workshops

# **Questions?**



Thank you!

Laurie Urban Project Manager laurie@n-r-c.com

Tom Miller CEO/President tom@n-r-c.com

